#### Class L.K.G

#### Holiday Homework

Session 2023 - 24

Sunny days are here again, it's time to relax and rejuvenate. Play time indoors with your mate, ice cream and shakes throughout the day.



#### Dear Parents,

Summer Break 2023 is going to be different as it is the time for summer sun and fun but without engaging ourselves in the outdoor fun. It is the best time to help your ward to inculcate good values.

Kindly spend some constructive time with your ward so that his/ her development is not undermined.

We have some activities for your ward to engage him/her and channelize his/her energy in a fruitful manner.

Following activities will support your ward to become self reliant, confident and facilitate his/her overall growth.

- 1. The child should.... (To develop inter-personal skills)
  - Be polite and speak softly.
  - Use four magic words: Thank you, sorry, please and excuse me.
  - Greet everyone with courtesy.
  - Learn to wait for his/her turn.

- 2. The child should....(To make self-reliant)
  - Help everyone at home.
  - Try wearing clothes by their own.
  - Arrange toys, books etc. after use.
  - Take a duster and clean the furniture.
  - Refill the water bottles.

## Encourage & Engage your child to take care of personal health & hygiene

- · Covering his/her nose/mouth while sneezing or coughing.
- Avoid licking fingers.
- Avoid sharing towel/handkerchief/brush/comb with other people.
- Avoid touching his/her eyes, nose, mouth, ears with dirty hands.
- Wash hands frequently.
- Brush teeth twice a day.
- Take a bath every day.
- Drink lots of water & eat healthy food

#### > ENGLISH

- 1. Literacy book: Do pg. no. 8 to 13, 22 to 24.
- 2. Handwriting book: Do pg. no. 4, 5, 8, 9, 12 to 17, 20, 21, 24, 26, and 27.
- 3. English notebook: Write A to D capital and small letter 5 times in notebook. (Do as given).

## ≽ हिंदी

1. स्वर लिखो:- अ, आ, उ, ऊ, ओ, औ ( 5 बार कॉपी में)

### ➤ Maths

- 1. Numeracy Book Do Pg no: 36, 37, 47, 48.
- 3. Math notebook: Write 1 to5 (5 times, do as given)
- 4. Revise all the work done in the class.

#### **► E.V.S.**

Learn the given questions:-

- Q1. What is your name?
- Q2. What is your father's name?
- Q3. What is your mother's name?

Q4. What	is	your	school	name?
----------	----	------	--------	-------

- Q5. In which class do you read?
- Q6. How many sense organs do you have?
- Q7. How many fingers do you have?

## > <u>Drawing</u>

rt and	eraft: - Do page No. 25, 27
<ul> <li>Mal</li> </ul>	eraft: - Do page No. 25, 27 shape (roll no. 1to 11).
<ul> <li>Mal</li> </ul>	e sing ice cream sticks. (roll no. 12to22).
<ul> <li>Mal</li> </ul>	e shape monsters \( \sum \text{\(\text{\(Coll\) no. 23to33\)}.\)

> Kindly encourage your ward to use following sentences in daily life.

May, I quench my thirst.

"Can I please go to restroom?"

Excuse me, please help me.

"May I come in?"

Please give me.....


"May I take this?"

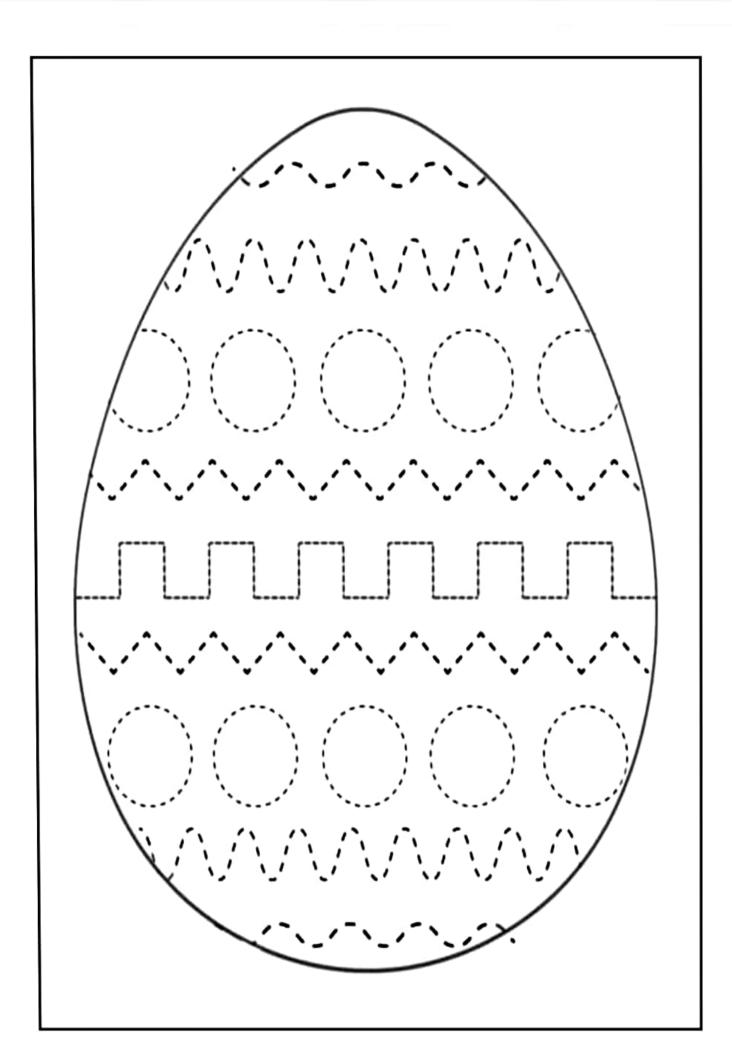





# **Pre-Writing Practice Worksheet**

Name: -Date-**Trace the lines** 





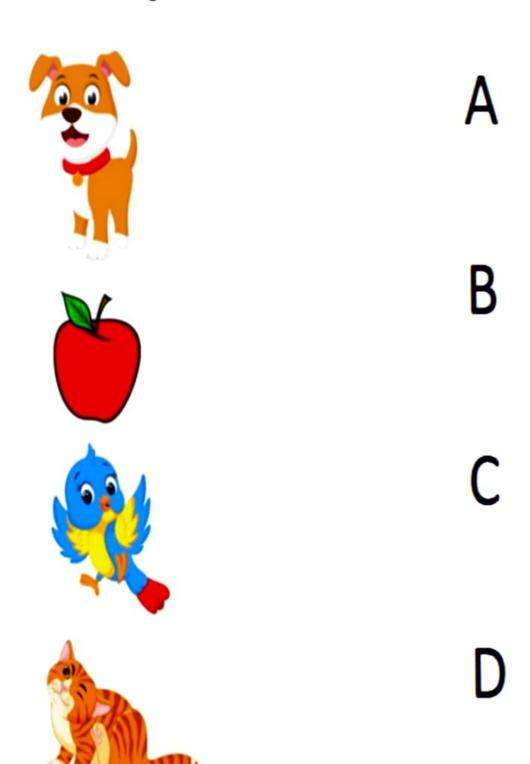




## English worksheet L.K.G

Name:		L.K.G	Date-	
• See the pictu	re and c	ircle the co	rrect letter.	
	A	C	D	В
	A	C	D	В
8 8 8 8 8 8 8 8 8 8 8 8 8 8 8 8 8 8 8	A	C	D	В
	A	C	D	В

# Match the pictures with the correct letter.






# Yuvashakti enfants jardin ——— इhikeha aur eanekriti

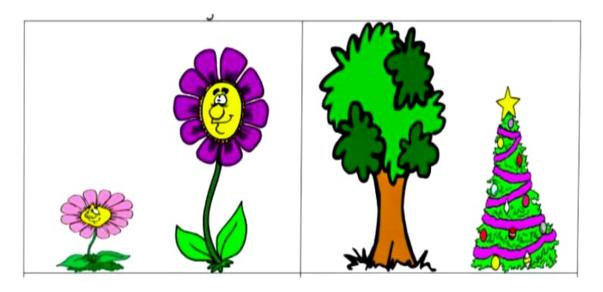
# Maths worksheet L.K.G

Name: -	Date-

Circle the object in each box that is short.



Circle the object in each box that is tall.



Circle the object which is empty.









Count and write.











































# Yuvashakti enfants jardin

----- şhikşha aur şanşkriti

## Hindi worksheet L.K.G

Name: -

Date-

स्वर देख कर सही चित्र पर गोला लगाओ |

3





औ





3





## स्वर आ में गोला लगाएं





आम

आलू

आ अ

आ

अ

ऊ

आ

ऊ आ

अ

स्वर अ में गोला लगाएं





अ आ ऊ उ

उ अ ऊ

अ आ



# Yuvashakti enfants jardin

# Drawing worksheet L.K.G

Name: - \_\_\_\_\_ Date- \_\_\_\_\_

# A) Color the picture.

